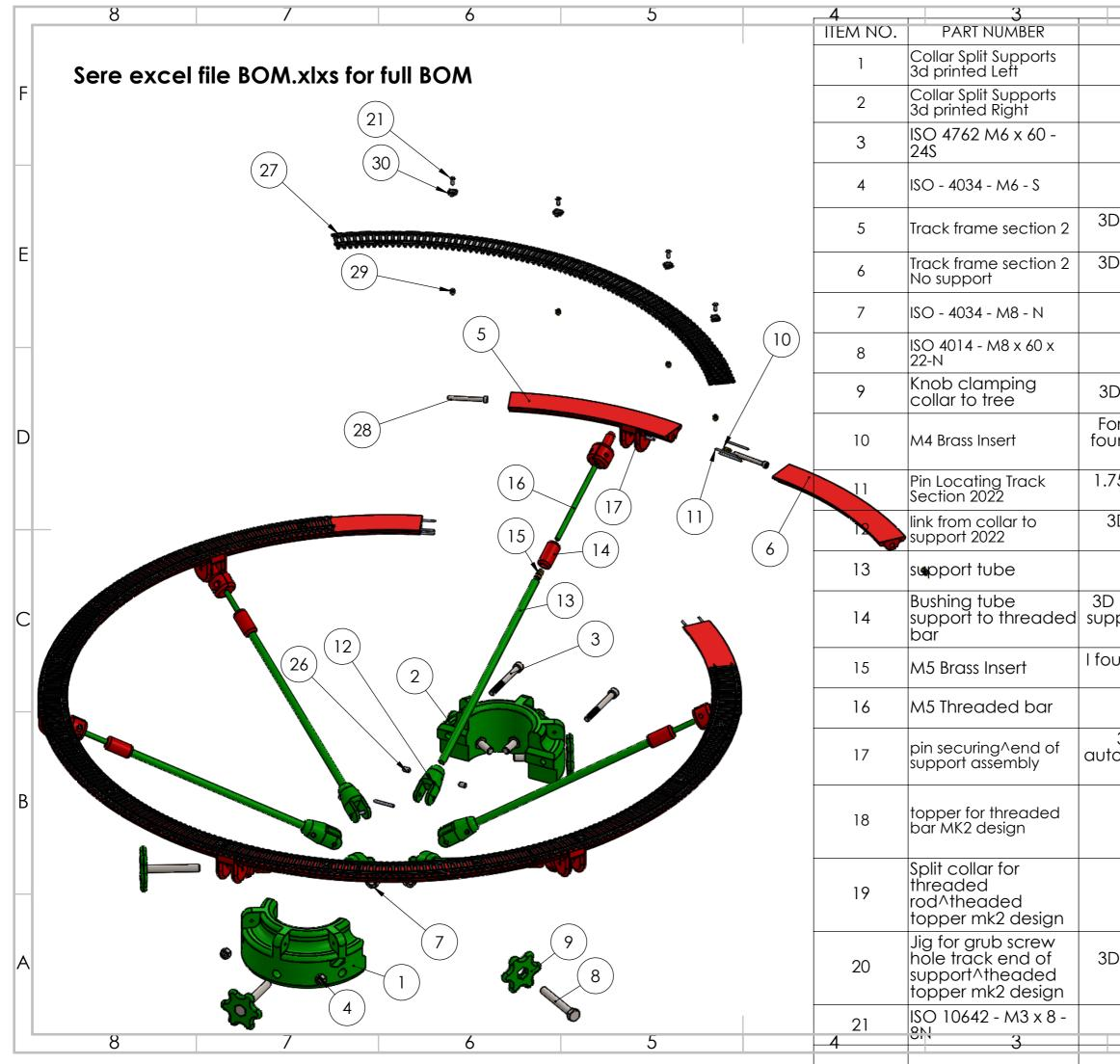
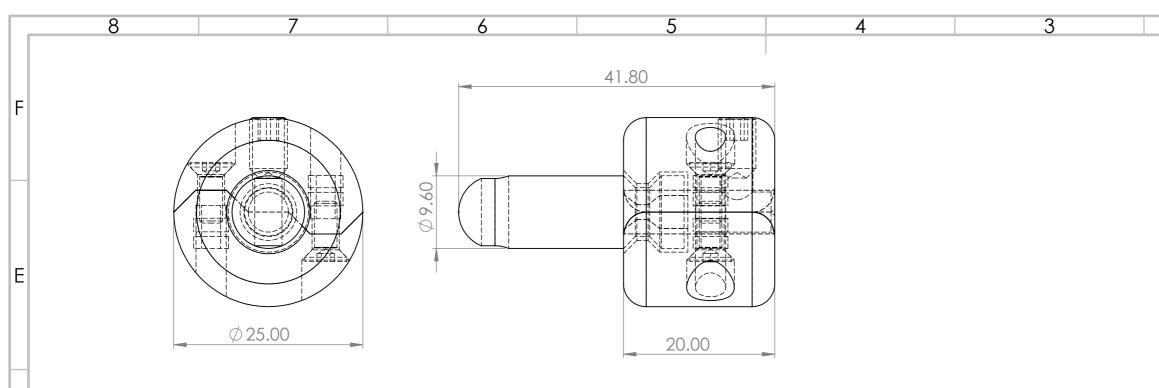
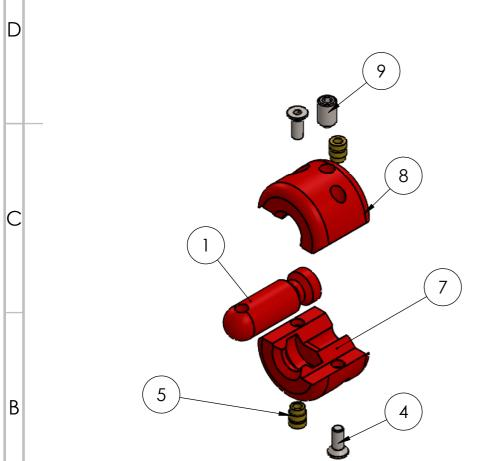


	2		1		
V					F
			7		E
					D
					С
R AND SHARP	DO NOT SCALE DRAWIN	G	REVISION		В
nris	DWG NO. TMAS Tree SCALE:1:6	e L2 (	3D	Pŕin	₄ te



2		_
DESCRIPTION	QT	
3D printed part	1	
3D printed part	1	F
	2	
	2	
D Printed part, track support section with support mount	6	
D Printed part, track support section without support mount	6	E
	6	
	6	
D printed partWhat it says on the tin	6	
or securing track sections together, I und the ones from CNC kitchen work best	12	D
75mm printer filament, stops sections roating	48	
3D printed part complng, corrlar to support	-6	
8mm ALU tube from B&Q	6	
printed component, to be glued to port after insertion of threaded brass insert (16)	6	С
und the ones fomr CNC kitchen work best	6	
from any hardware shop	6	
3X24mm roll pin I think from local ofactors but they even turn up in LIDL the odd time for much less	12	
3D printed part	6	B
3D printed part	6	
D printed part not show assists in the assembly of the subassembly	6	A
2	28	
- 1		



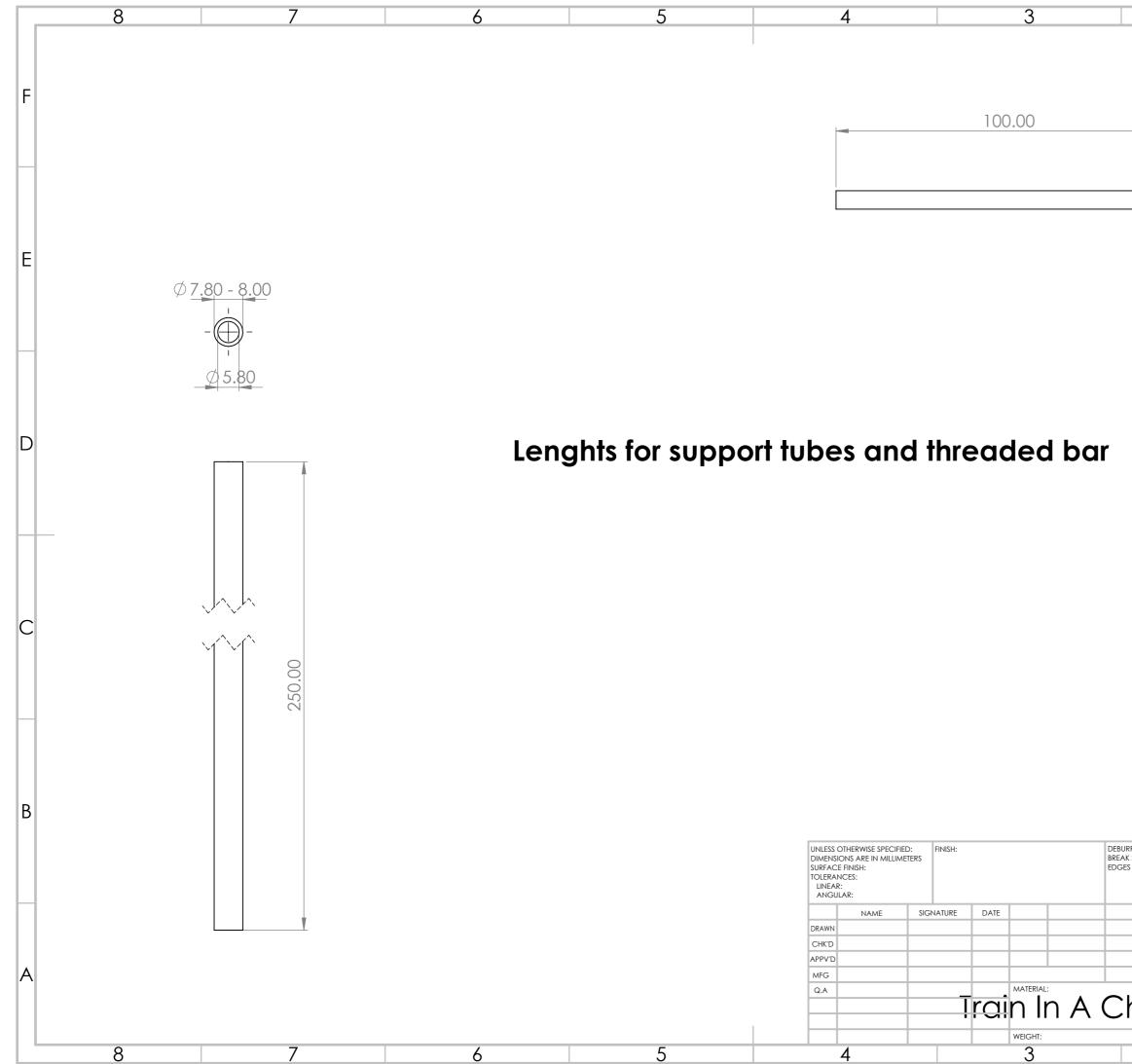


A

8

	ITEM NO.	PART NUMBER		DESCR	IPTION			QT	(.
	1	topper for threaded bar MK2 design	3D printed part			1			
	2	Split collar for threaded rod^theaded topper mk2 design		3D print	ed pa	rt		1	
	3	Jig for grub screw hole track end of support^theaded topper mk2 design	3D prin in	ted part the asser subass	not sh mbly o embly	ow a: f the	ssists	1	
	4	ISO 10642 - M3 x 8 - 8N					2		
	5	M3 Threaded Insert	again from CNC kitchen				٦	2	
\	6	Rotatary support lenght adjuster	This the composite of 7 & 8				8	1	
1	7	Rotatary support lenght adjuster Part 1	3D printed part			1			
	8	Rotatary support lenght adjuster Part 2		3D print	ed pa	rt		1	
	9	ISO 4029 - M5 x 8-N	grub screw to engage with a filed flat portion of the threaded bar			1			
				ICES:					DEBURR A BREAK SHA EDGES
				NAME	SIGNATURE	DATE			
			DRAWN CHK'D						
			APPV'D						
			MFG						
			Q.A			Īrai	naterial:	۱A	Ch
							WEIGHT:		
6		5	II	4			3		

	2 1	
		F
	3	E
		D
		С
AND HARP	DO NOT SCALE DRAWING REVISION	В
nris	TTLE: DWG NO. TMAS Tree L2 (3D Pr SCALE:2:1 SHEET 3 OF 4	_^ inte



2		1	
		√5 threa 3ar	F ded
File a f	Iat at on	e end	E
			D
			С
DP DO NOT SC/	ALE DRAWING	REVISION	В
TTLE: TISTMAST SCALE:1:1 2	ree L	.2 (3C	A ) Pîînte