
# PAPERCRAFT INSTRUCTIONS

## BOXSTER S

38.5cm / 57.8cm






### 2 SIZES

#### 38.5cm Model

13 pages 161 parts

#### 57.8cm Model

27 pages 177 parts



#### **TEMPLATES**

---- Mountain fold line 
---- Valley fold line 
---- Cut line

3-C Templates reference the page number and letter of each part. In this case, 3-C is Templates page 3, part C.

#### INSTRUCTIONS VIDEO

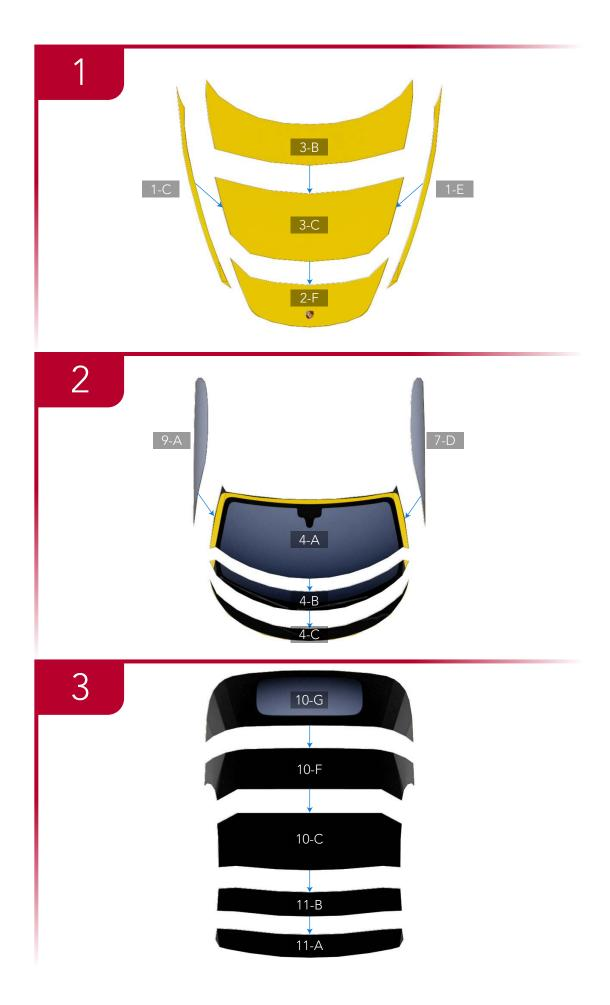
You can find an assembly help video in the following link:

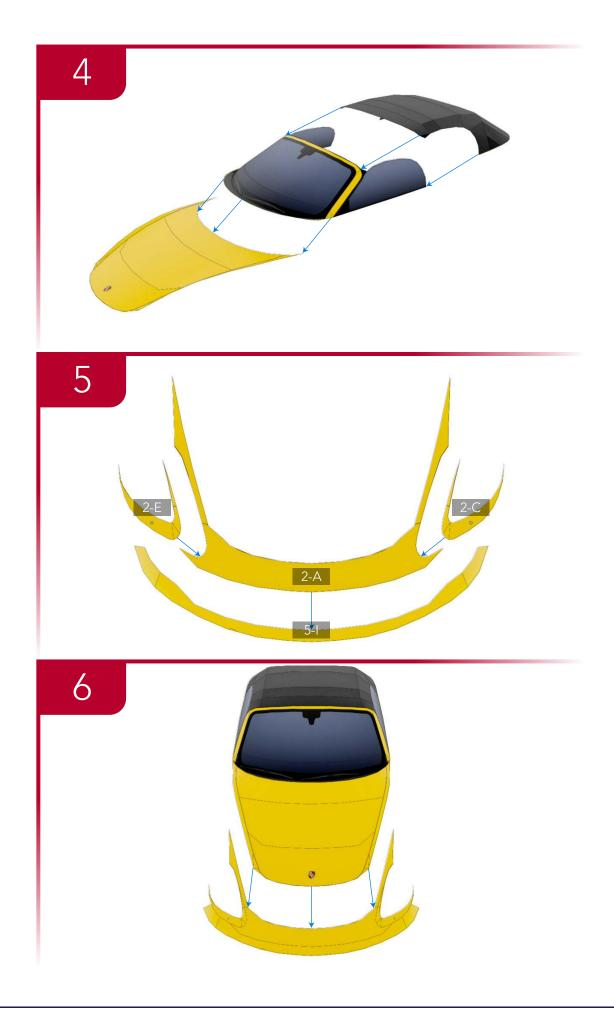
https://youtu.be/TU6o26LzMKM


If you enjoyed the **BOXSTER S** papercraft please support my efforts by making a donation of any amount at


https://sergiodanidiaz.wixsite.com/ddiaz-paper-design/


Thank you!

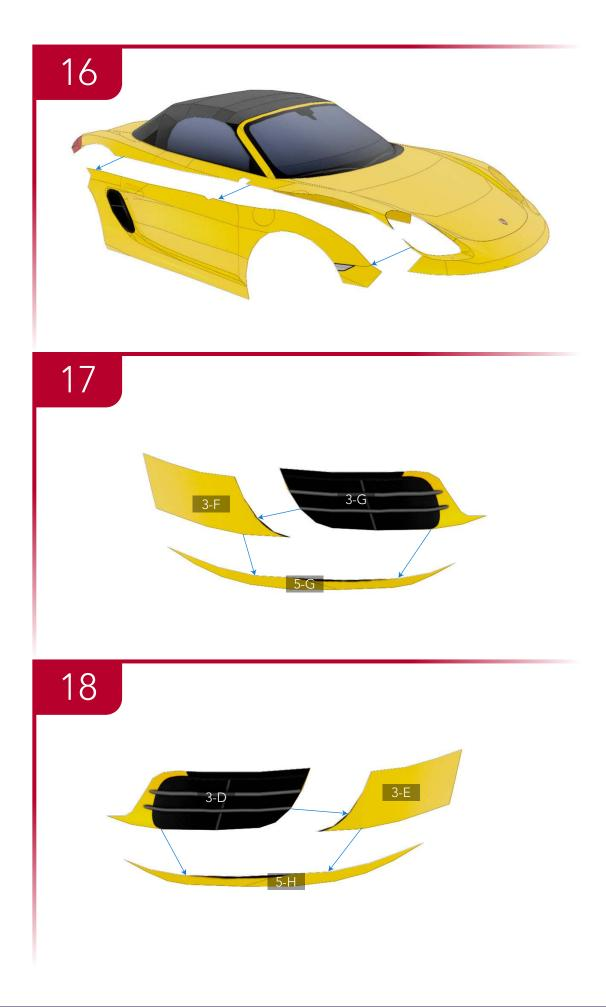






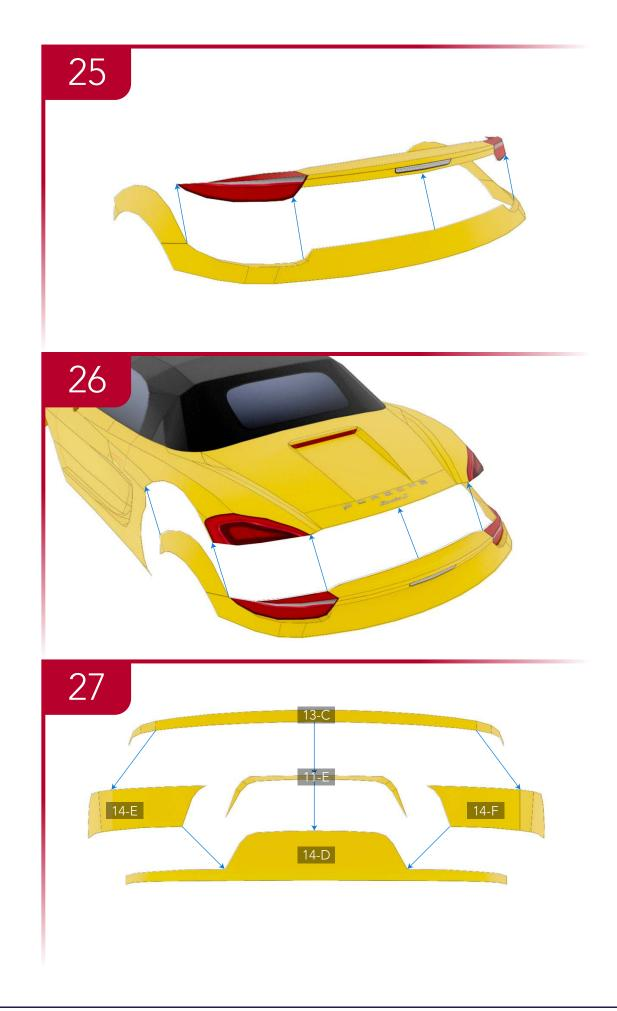











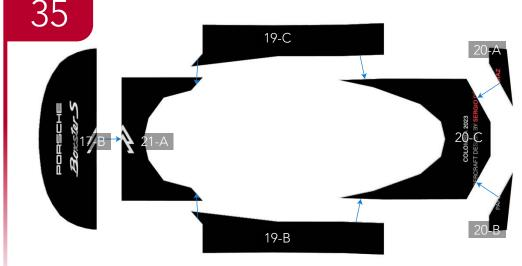











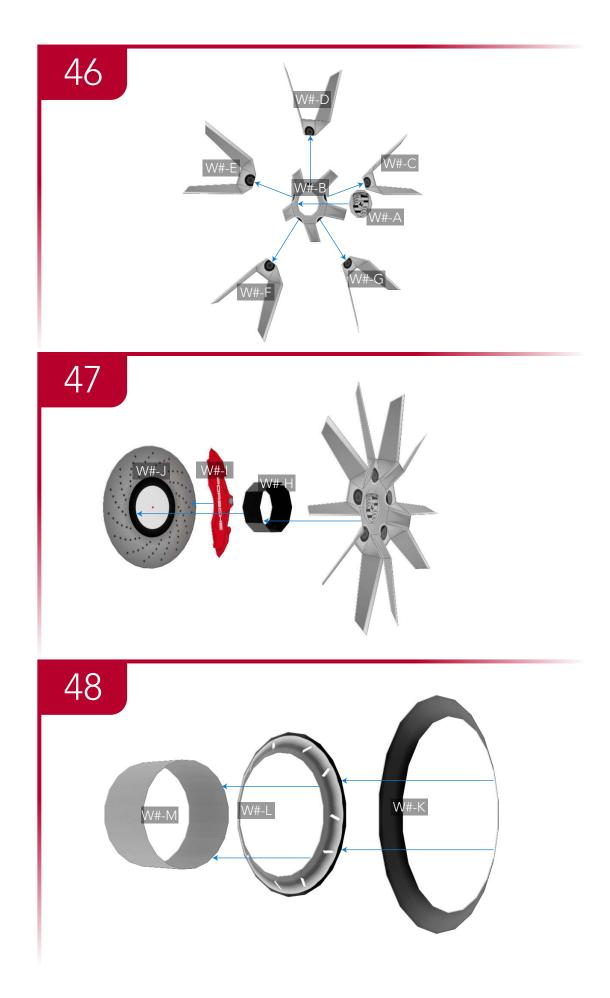




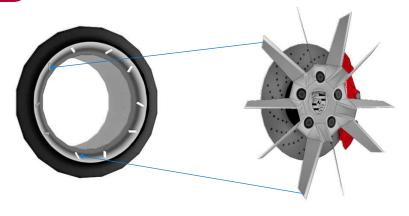




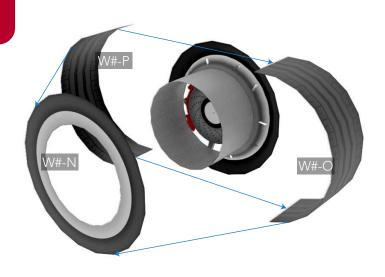




49



50



51

#### WHEEL CODE W#

WHEEL 1 (W1)	WHEEL 2 (W2)	WHEEL 3 (W3)	WHEEL 4 (W4)
W1-A W1-I	W2-A W2-I	W3-A W3-I	W4-A W4-I
W1-B W1-J	W2-B W2-J	W3-B W3-J	W4-B W4-J
W1-C W1-K	W2-C W2-K	W3-C W3-K	W4-C W4-K
W1-D W1-L	W2-D W2-L	W3-D W3-L	W4-D W4-L
W1-E W1-M	W2-E W2-M	W3-E W3-M	W4-E W4-M
W1-F W1-N	W2-F W2-N	W3-F W3-N	W4-F W4-N
W1-G W1-O	W2-G W2-O	W3-G W3-O	W4-G W4-O
W1-H W1-P	W2-H W2-P	W3-H W3-P	W4-H W4-P



Send the photos of your build to ddiaz.design98@gmail.com

For more, visit my web site

https://sergiodanidiaz.wixsite.com/ddiaz-paper-design/